

MEDICAL MATTRESS EXPERTS



The Icon Medium Risk Pressure Care Mattress Range provides true leadership in static pressure care in a preventative setting. Tried and trusted in facilities nation-wide, the Icon range combines outstanding durability, a high standard and consistency of care and excellent value. An extensive variety of configurations are available providing for a wide range of patient needs and requirements.

Icon Medical Mattress Characteristics



EXCELLENT IMMERSION




ANATOMICAL SUPPORT



FIRM FOUNDATION




FALLS PROTECTION




AIROFORM IMMERSION INTERFACE

- Envelops 'bony prominences'
- Increases contact between surface and patient, dispersing and equalizing contact pressure
- Provides excellent conformity to individual patient body profiles




ANATOMICAL SUPPORT REGION

- Provides additional immersion and envelopment
- Provides postural support for patient comfort
- Resilient to optimize function, mobility and repositioning



FIRM FOUNDATION AND BASE SUPPORT REGION

- Protects patient from 'bottoming-out' whilst in seated/semifowler/fowler position
- Provides enhanced support for repositioning and transfer
- Assists in primary care



INTEGRATED STRENGTHENED SIDES

- ✔ Provide lateral stability and reduce falls risk
- Support patient transfer and ingress/egress
- Assist primary care, provides caregivers a firm edge for support for repositioning
- Protects patient from edge of bed surface

Icon Maxx 350kg Bariatric Care Medium Risk Pressure Care Mattress



SHEAR & FRICTION:

REPOSITIONING:

FIRMNESS:

INFECTION CONTROL: 🗸 🗸 🗸



✓ ✓ ✓ ✓ MOISTURE & MICROCLIMATE:

PERFORMANCE & LONGEVITY:

MOBILITY & FUNCTION:

✓ ✓ ✓ ✓ ✓ PRESSURE CARE RATING: MEDIUM RISK













/ Icon Maxx 350kg

CODE	DIMENSIONS (MM)	SIZE
IM1S1000	1980x880x180	Single
IM1SL1000	2030x880x180	Single, Long
IM1KS1000	1980x1050x180	King Single
IM1KSL1000	2030x1050x180	King Single, Long
IM1EW1000	1980x1150x180	Extra-Wide
IM1EWL1000	2030x1150x180	Extra-Wide, Long
IM1D1000	1980x1350x180	Double
IM1DL1000	2030x1350x180	Double, Long
IM1Q1000	1980x1530x180	Queen
IM1QL1000	2030x1530x180	Queen, Long
IM1K1000	1980x1850x180	King
IM1KL1000	2030x1850x180	King, Long
	Customisable	CAN BE MADE TO SUIT ANY BED
THERAPEUTIC WEIGHT RANGE*	150-350KG	
APPLICATIONS	✓ HOSPITAL WARDS ✓ AGED CARE ✓ HOME CARE	
WARRANTY	5-YEAR FOAM CORE WARRANTY 2-YEAR COVER WARRANTY	
STANDARD COVER TYPE	ADVANTIFLEX CLASSIC W/ EXTRA HEAVY DUTY BASE	

Features





AIROFORM MEMORY IMMERSION INTERFACE LAYER - MEDIUM

- ▼ High Temperature Stability to deliver consistent immersion, performance and comfort
- Maximises Patient contact with Support Surfaces Providing Pressure Redistribution
- Alleviates localised pressure points
- Depth calibrated to maximise functionality and patient mobility
- Visco-elastic/Memory Foam cell structure provides low-shear surface
- Firmness: Medium



PREMIUM POSTURAL SUPPORT SECONDARY LAYER

- Graded support and patient comfort in supine, prone, lateral and fowler positions
- Excellent core stability to encourage centralised patient positioning
- Provides protection against 'bottoming-out' during transfer, repositioning and whilst in the inclined/fowler position
- Graded for ultimate patient support to minimise falls risk, entrapment and enhance pressure relief




PREMIUM FIRM FOUNDATION LAYER

- Provides protection against 'bottoming-out' during transfer, repositioning and whilst in the inclined/fowler position
- Provides exceptional comfort, support for repositioning and patient care



TRIPLE SECTION, SPLIT FOUNDATION LAYER

Enhances profiling with adjustable bed surface positions minimising excess strain on bed mechanisms



HINGED STRENGTHENED SIDES

- Increase lateral stability of support surface
- Improves patient safety and encourages central patient positioning
- Make patient transfers easier
- Unique hinge profile reduces foam fatigue and allow mattress to easily conform to varied bed positions
- Enables ease of primary patient care

Icon Maxx 500kg Bariatric Care Medium Risk Pressure Care Mattress



SHEAR & FRICTION:

✓ ✓ ✓ ✓ ✓ MOISTURE & MICROCLIMATE:

REPOSITIONING:



✓ ✓ ✓ ✓ PERFORMANCE & LONGEVITY:









INFECTION CONTROL: 🗸 🗸 🗸 🖂 MOBILITY & FUNCTION:



FIRMNESS:

PRESSURE CARE RATING:

MEDIUM RISK

/ Icon Maxx 500kg

CODE	DIMENSIONS (MM)	SIZE
IM5S1000	1980x880x200	Single
IM5SL1000	2030x880x200	Single, Long
IM5KS1000	1980x1050x200	King Single
IM5KSL1000	2030x1050x200	King Single, Long
IM5EW1000	1980x1150x200	Extra-Wide
IM5EWL1000	2030x1150x200	Extra-Wide, Long
IM5D1000	1980x1350x200	Double
IM5DL1000	2030x1350x200	Double, Long
IM5Q1000	1980x1530x200	Queen
IM5QL1000	2030x1530x200	Queen, Long
IM5K1000	1980x1850x200	King
IM5KL1000	2030x1850x200	King, Long
	Customisable	CAN BE MADE TO SUIT ANY BED
THERAPEUTIC WEIGHT RANGE*	150-0KG	
APPLICATIONS	✓ HOSPITAL WARDS ✓ AGED CARE ✓ HOME CARE	
WARRANTY	5-YEAR FOAM CORE WARRANTY 2-YEAR COVER WARRANTY	
STANDARD COVER TYPE	ADVANTIFLEX CLASSIC W/ EXTRA HEAVY DUTY BASE	

Features





AIROFORM MEMORY IMMERSION INTERFACE LAYER - MEDIUM

- High Temperature Stability to deliver consistent immersion, performance and comfort
- Maximises Patient contact with Support Surfaces Providing Pressure Redistribution
- Alleviates localised pressure points
- Depth calibrated to maximise functionality and patient mobility
- ▼ Visco-elastic/Memory Foam cell structure provides low-shear surface
- Firmness: Medium



PREMIUM POSTURAL SUPPORT SECONDARY LAYER

- Graded support and patient comfort in supine, prone, lateral and fowler positions
- Excellent core stability to encourage centralised patient positioning
- Provides protection against 'bottoming-out' during transfer, repositioning and whilst in the inclined/fowler position
- Graded for ultimate patient support to minimise falls risk, entrapment and enhance pressure relief



PREMIUM FIRM FOUNDATION LAYER

- Provides protection against 'bottoming-out' during transfer, repositioning and whilst in the inclined/fowler position
- Provides exceptional comfort, support for repositioning and patient care

TRIPLE SECTION, SPLIT FOUNDATION LAYER

 Enhances profiling with adjustable bed surface positions minimising excess strain on bed mechanisms



HINGED STRENGTHENED SIDES

- Increase lateral stability of support surface
- Improves patient safety and encourages central patient positioning
- Make patient transfers easier
- Unique hinge profile reduces foam fatigue and allow mattress to easily conform to varied bed positions
- Enables ease of primary patient care

Luxury Quilted Cotton Cover


Open weave, breathable pressure care cover which looks and feels comparable to a luxury conventional residential mattress. 4-Way Stretch, anti-shearing, conforming opean weave fabric compliments the multi-tiered foam structure offering pressure redistribution, immersion and evevelopment. High breathability aids in microclimate control - encouraging air circulation which promotes health microclimate conditions at the skin interface and provides comfort especially to hot sleepers.











LUXURY QUILTED QC1000 MATERIAL

- Excellent breathability opean weave structure allows cooler sleep and reduces heat related sweating & discomfort
- 4-Way stretch preventing hammocking and stretching beanth bony regions
- Anatomically contonouring compliments immersion, evelopment and pressure distribution within mattress
- Anti-Shearing and Anti-Friction for protection of vulnerable skin
- ✓ High Quality, Luxury Comfort
- Standard Colour: Textured White

CLEANING AND CARE

- Removable
- ✓ Spot Clean

COMPLIANCE

- Not suitable for incontient patients
- Material manufactured in Australia
- ✓ High Quality materials and construction

CONSTRUCTION

✓ 180° / two-sided integrated zipper

INTEGRATED ZIPPER

- ✓ 180° / Two-Sided Zipper
- Allows easy cover removal
- Robust and durable

Advantiflex Pressure Care Covers

Advantiflex Pressure Care Cover



ADVANTIFLEX PU1100 POLYURETHANE PRESSURE CARE MATERIAL

- ✓ High Performance, Single Sided Polyurethane
- ✓ 4-Way/Bi-Directional stretch for shear protection, immersion & evelopment
- Vapour permeable and breathable
- Resistant to patient body fluids
- Flexible and gentle to the skin
- Standard Colour: Blue

CLEANING AND CARE

- 1,000ppm disinfection chemical suitability
- ✓ Wipe clean
- Stain Resistant
- Anti-microbial protected



COMPLIANCE

- ▼ Fire retardant, meets BS 6807 ignition source 5 and BS 7175 ignition source 5 standards
- Anti-microbial protected
- All seams high frequency welded, no exposed sewn seams
- Meets and Exceeds Facility Requirement
- Materials manufactured in Belgium, to Forté specification

CONSTRUCTION

- ✓ All seams high frequency sealed & welded
- ✓ 180° / two-sided integrated zipper
- Waterfall Fluid Penetration Flap
- TGA Compliant Product Labelling



INTEGRATED ZIPPER

- ✓ 180° / Two-Sided Zipper
- Allows easy cover removal
- Robust and durable
- High frequency welded attachment for optimal protection against fluid ingress



WATERFALL ZIPPER PROTECTION FLAP

- Protects additional protection against fluid ingress through zipper
- Meets infection control guidelines

HIGH FREQUENCY SEALED AND WELDED SEAMS

- ▼ Electromagnetically fused seams protecting against risk of penetration of fluid
- Meets and exceeds infection control requirements
- Reinforced with additional heavy duty stitching at stress points
- ▼ 100% Sealed to prevent ingress of fluid or infection

Advantiflex Classic Pressure Care Cover



ADVANTIFLEX PU1100 POLYURETHANE PRESSURE CARE UPPER MATERIAL

- ✓ High Performance, Single Sided Polyurethane
- ✓ 4-Way/Bi-Directional stretch for shear protection, immersion & evelopment
- Vapour permeable and breathable
- Resistant to patient body fluids
- ✓ Flexible and gentle to the skin
- Standard Colour: Blue

HEAVY DUTY PVC1100 BASE MATERIAL

- ✓ 100% Waterproof
- ✓ Heavy Duty, Robust & Hardwearing
- Protects foam core against the bed base
- Provides exceptional conformity and profiling to medical bed surfaces
- Reduces shearing forces by sliding against bed base as the bed base profiles
- Superior resistance to cleaning agents
- Standard Colour: Grey

CLEANING AND CARE

- 1,000ppm disinfection chemical suitability
- ✓ Wipe clean
- Stain Resistant
- Anti-microbial protected

COMPLIANCE

- ightharpoonup Fire retardant, meets BS 6807 ignition source 5 and BS 7175 ignition source 5 standards
- Anti-microbial protected
- All seams high frequency welded, no exposed sewn seams
- Meets and Exceeds Facility Requirement
- Materials manufactured in Belgium, to Forté specification

CONSTRUCTION

- ✓ All seams high frequency sealed & welded
- ✓ 180° / two-sided integrated zipper
- Waterfall Fluid Penetration Flap
- ▼ TGA Compliant Product Labelling

INTEGRATED ZIPPER

- ✓ 180° / Two-Sided Zipper
- Allows easy cover removal
- Robust and durable
- ▼ High frequency welded attachment for optimal protection against fluid ingress



WATERFALL ZIPPER PROTECTION FLAP

- Protects additional protection against fluid ingress through zipper
- Meets infection control guidelines

HIGH FREQUENCY SEALED AND WELDED SEAMS

- ▼ Electromagnetically fused seams protecting against risk of penetration of fluid
- Meets and exceeds infection control requirements
- Reinforced with additional heavy duty stitching at stress points
- ✓ 100% Sealed to prevent ingress of fluid or infection



